RU4DS

SINTERED GLASS JUNCTION FAST SWITCHING PLASTIC RECTIFIER

VOLTAGE:1300V CURRENT: 3.0A



FEATURE

High temperature metallurgically bonded construction Sintered glass cavity free junction Capability of meeting environmental standard of MIL-S-19500 High temperature soldering guaranteed 350°C /10sec/0.375"lead length at 5 lbs tension Operate at Ta =55°C with no thermal run away Typical Ir<0.1 μ A

MECHANICAL DATA

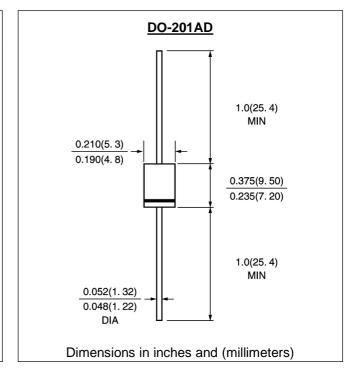
Terminal: Plated axial leads solderable per MIL-STD 202E, method 208C

Case: Molded with UL-94 Class V-0 recognized Flame

Retardant Epoxy

Polarity: color band denotes cathode

Mounting position: any



MAXIMUM RATINGS AND ELECTRICAL CHARACTERISTICS

(single-phase, half-wave, 60HZ, resistive or inductive load rating at 25°C, unless otherwise stated)

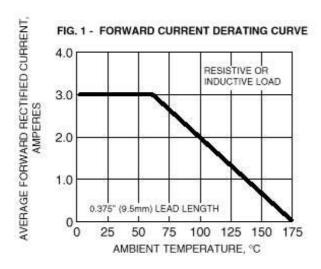
	SYMBOL	RU4DS	units
Maximum Recurrent Peak Reverse Voltage	Vrrm	1300	V
Maximum RMS Voltage	Vrms	910	V
Maximum DC blocking Voltage	Vdc	1300	V
Maximum Average Forward Rectified Current 3/8"lead length at Ta =55°C	If(av)	3.0	А
Peak Forward Surge Current 8.3ms single half sine-wave superimposed on rated load	Ifsm	125	А
Maximum Forward Voltage at rated Forward Current and 25°C	Vf	1.8	V
Maximum full load reverse current full cycle average at 55°C Ambient	Ir(av)	100	μΑ
Maximum DC Reverse Current Ta =25°C at rated DC blocking voltage Ta =125°C	Ir	5.0 100	μА
Maximum Reverse Recovery Time (Note 1)	Trr	125	nS
Typical Junction Capacitance (Note 2)	Cj	60	pF
Typical Thermal Resistance (Note 3)	Rth(ja)	20	°C /W
Storage and Operating Junction Temperature	Tstg, Tj	-65 to +175	°C

Note:

- 1. Reverse Recovery Condition If =0.5A, Ir =1.0A, Irr =0.25A
- 2. Measured at 1.0 MHz and applied reverse voltage of 4.0Vdc
- 3. Thermal Resistance from Junction to Ambient at 3/8"lead length, P.C. Board Mounted

Rev.A1 www.gulfsemi.com

RATINGS AND CHARACTERISTIC CURVES RU4DS





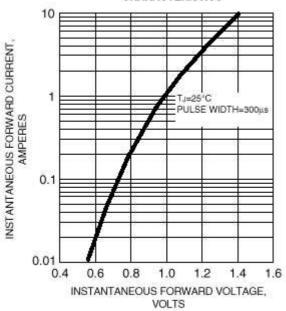


FIG. 5 - TYPICAL JUNCTION CAPACITANCE

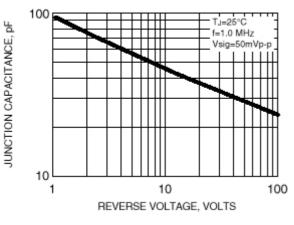


FIG. 2 - MAXIMUM NON-REPETITIVE PEAK FORWARD SURGE CURRENT

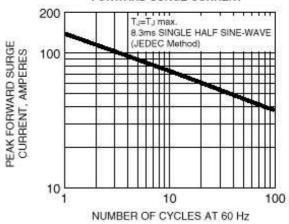
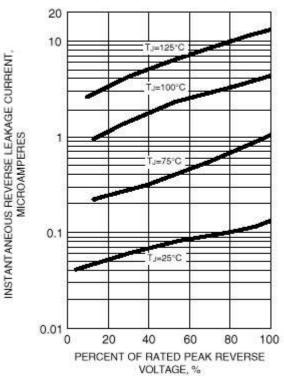


FIG. 4 - TYPICAL REVERSE CHARACTERISTIC



Rev.A1 www.gulfsemi.com